### Welcome Back!

rapid and lilled all the stockings; real

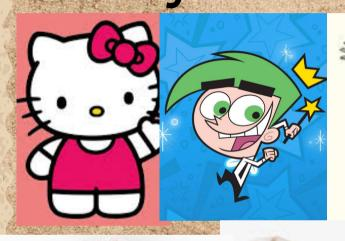
And giving a nod, up

### AGENDA


whistled.

- Bell Work
- Rules and ProceduresReview
- ReadCommon LitArticles
- Exit Ticket

ATTENDANCE QUESTION
Who would win in a WWE
royal rumble match?













down,

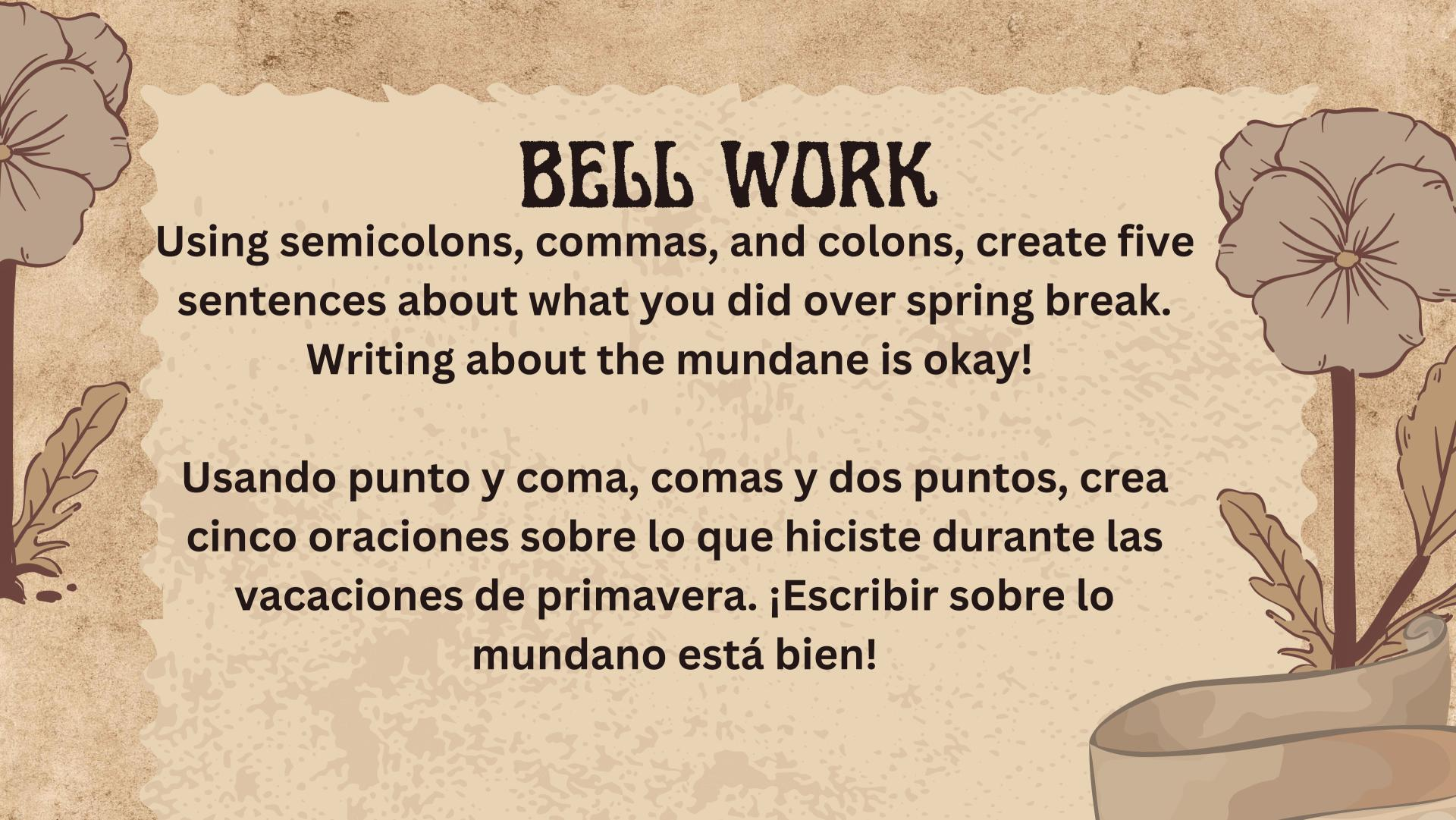
### MATERIALS

DUE DATES

Bell Work- Due Friday

- Paper for BW
- Paper for notes
- Pencil
- Laptop

- Determine the central idea of several texts.
- Analyze how an author supports the main idea of an informational article.
- Analyze the organizational strategies of two informational articles.

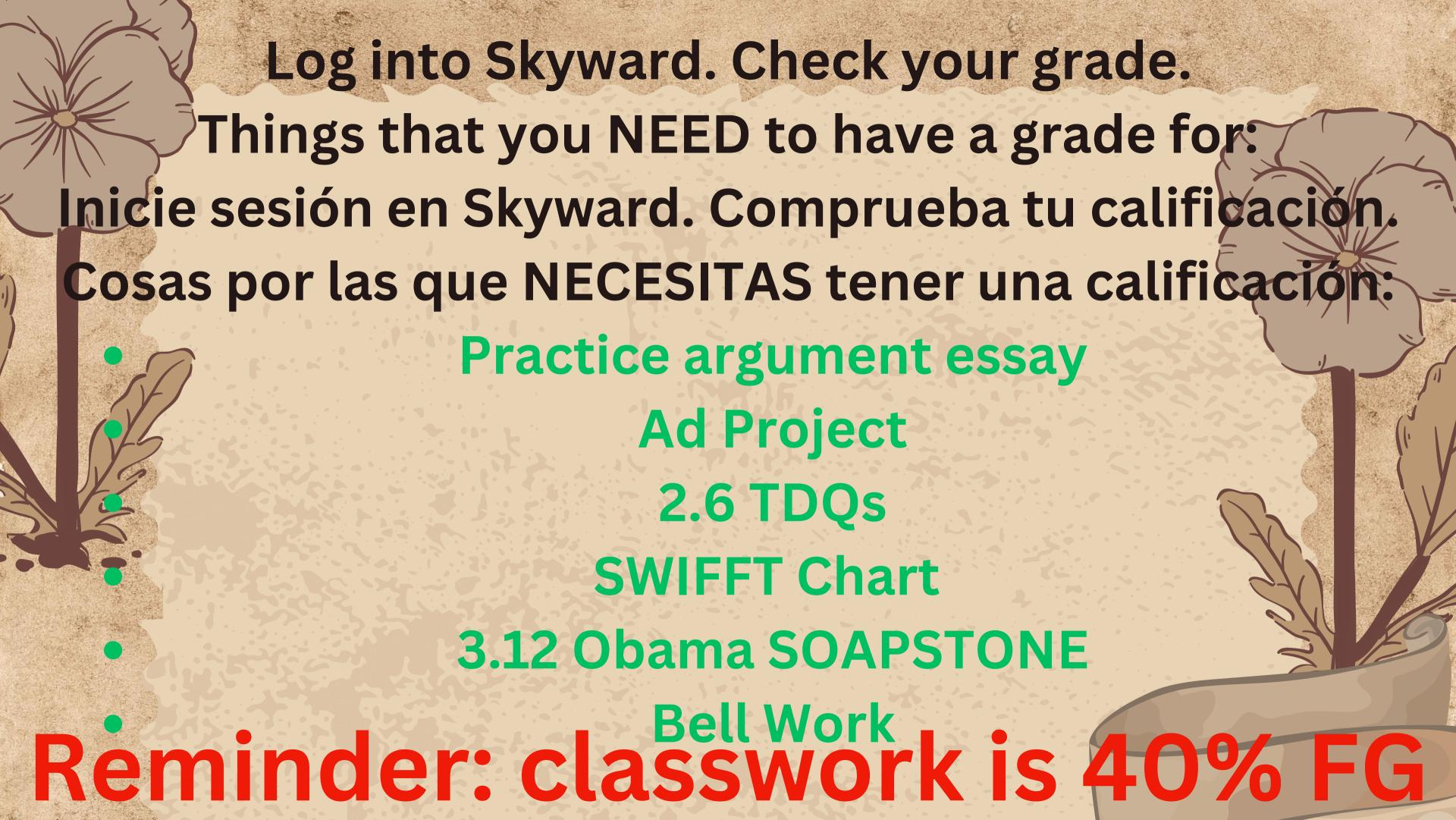



# BELL WORK

Correct the following paragraph. 7 mistakes.

Corrija las siguientes cinco oraciones.

The children like to leave their items there. I wish they wouldn't. It is not uncommon to find several item there in a day, including: basket balls, bats, some odd sort of yo-yo, a jacket shaped like Cinnamoroll, and several rocks that vary in size. Kids are too distracted these days they often forget to brush their teeth in the morning. I would like to say something; however, my contract with the mother does not afford me such allowances.





Information in explanatory essays and articles can be organized in several ways:

- Compare and contrast
- Sequential (in order)
- Problem and solution
- Cause and effect

**Article Tittle:** 

Main Idea:

Supporting detail 1:

Supporting detail 2:

Supporting detail 3:

Supporting detail 4:

**Evidence:** 

**Evidence:** 

**Evidence:** 

**Evidence:** 



# Loginto Common Lit





### Welcome Back!

rapid and litted all the stockings; real

### AGENDA

whistled.

- Bell Work
- ReadCommon LitArticles
- Main IdeaChart
- Exit Ticket

ATTENDANCE QUESTION
Choose an aesthetic for

your bedroom.

### DUE DATES

**Bell Work- Due Friday** 

Main Idea Chart- Due @

**End of Class** 





### MATERIALS

- Paper for BW
- Main Idea Chart
- Pencil
  - Laptop

down,

- Determine the central idea of several texts.
- Analyze how an author supports the main idea of an informational article.
- Analyze the organizational strategies of two informational articles.

### anWelcome Back! his And, Then

rapid and lilled all the stockings; real

And giving a nod, up

### AGENDA

whistled.

- Bell Work
- ReadCommon LitArticles
- Main IdeaChart
- Exit Ticket

ATTENDANCE QUESTION Choose the best dinner.



### DUE DATES


Bell Work- Due Friday
Main Idea Chart- Due @
End of Class

#### MATERIALS

- Paper for BW
- Main Idea Chart
- Pencil
- Laptop

down,

- Determine the central idea of several texts.
- Analyze how an author supports the main idea of an informational article.
- Analyze the organizational strategies of two informational articles.



Information in explanatory essays and articles can be organized in several ways:

- Compare and contrast
- Sequential (in order)
- Problem and solution
- Cause and effect

# BELL WORK Correct the following paragraph.

Corrija las siguientes cinco oraciones.

The children like to leave there items their. I wish they wouldn't. It is not uncommon to find several item there in a day, including basket balls, bats, some odd sort of yo-yo a jacket shaped like cinnamoroll and several rocks that vary in size. Kids are to distracted these days they often forget to brush their teeth in the morning. I would like to say something However, my contract with the duchess does not afford me allowances.

# BELL WORK

Correct the following paragraph. 7 mistakes.

Corrija las siguientes cinco oraciones.

The children like to leave their items there. I wish they wouldn't. It is not uncommon to find several item there in a day, including: basket balls, bats, some odd sort of yo-yo, a jacket shaped like Cinnamoroll, and several rocks that vary in size. Kids are too distracted these days they often forget to brush their teeth in the morning. I would like to say something; however, my contract with the mother does not afford me such allowances.

**Article Tittle:** 

Main Idea:

Supporting detail 1:

Supporting detail 2:

Supporting detail 3:

Supporting detail 4:

**Evidence:** 

**Evidence:** 

**Evidence:** 

**Evidence:** 

# Loginto Common Lit









### anWelcome Back! his And, Then

rapid and littled all the stockings; real

And giving a nod, up

### AGENDA

whistled.

- Bell Work
- Notes
- BeginWriting
- Exit Ticket

### Attendance Question

Choose the best dinner.



### DUE DATES

Bell Work- Due TODAY
Main Idea Chart- DUE
RIGHT NOW

#### MATERIALS

- Paper for BW
- Main Idea Chart
- Pencil
- Laptop
- paper for notes

- Determine the central idea of several texts.
- Analyze how an author supports the main idea of an informational article.
- Analyze the organizational strategies of two informational articles.

### Welcome Back!

rapid and lilled all the stockings; real

And giving a nod, up

### AGENDA

whistled.

- Bell Work
- Finish Introduction
- BodyParagraph
- TeamChallenge
- Exit Ticket

ATTENDANCE QUESTION Which is the best video









### DUE DATES

Bell Work- Due TODAY

### MATERIALS

- Paper for BW
- Pencil
- Laptop
- paper for notes

- Determine the central idea of several texts.
- Analyze how an author supports the main idea of an informational article.
- Analyze the organizational strategies of two informational articles.

# BELL WORK

What does each figure of speech mean literally and figuratively?

Draw a T chart and on one side, draw the literal meaning, and on

the other clarify the figurative meaning.

¿Qué significa literal y figuradamente cada figura retórica? Dibuja una gráfica T y por un lado dibuja el significado literal y por el otro aclara el significado figurado.

- 1. You can drive my car when hell freezes over.
- 2. She looked like a rat.
- 3. If he's not careful, he will be sleeping with the fishes.
- 4. You're built like the bus.
- 5. Wisdom was chasing her, but she was faster.

# INFORMATIONAL ESSAYS

Informational Essays are formal essays. This means you have to maintain a professional writing voice. To do this, avoid using words like:

- I, me, mine, my
- You, your, yours, you are
- Us, we, our


Los ensayos informativos son ensayos formales. Esto significa que debes mantener una voz de escritura profesional. Para ello, evite utilizar palabras como:

- yo, yo, mío, mi
- tu, tu, tuyo, tu eres
- Nosotros, nosotros, nuestro

# PROMPT

Explain why restorative justice is the preferred method for the treatment of youth offenders according to both articles.

Explique por qué la justicia restaurativa es el método preferido para el tratamiento de jóvenes infractores según ambos artículos.



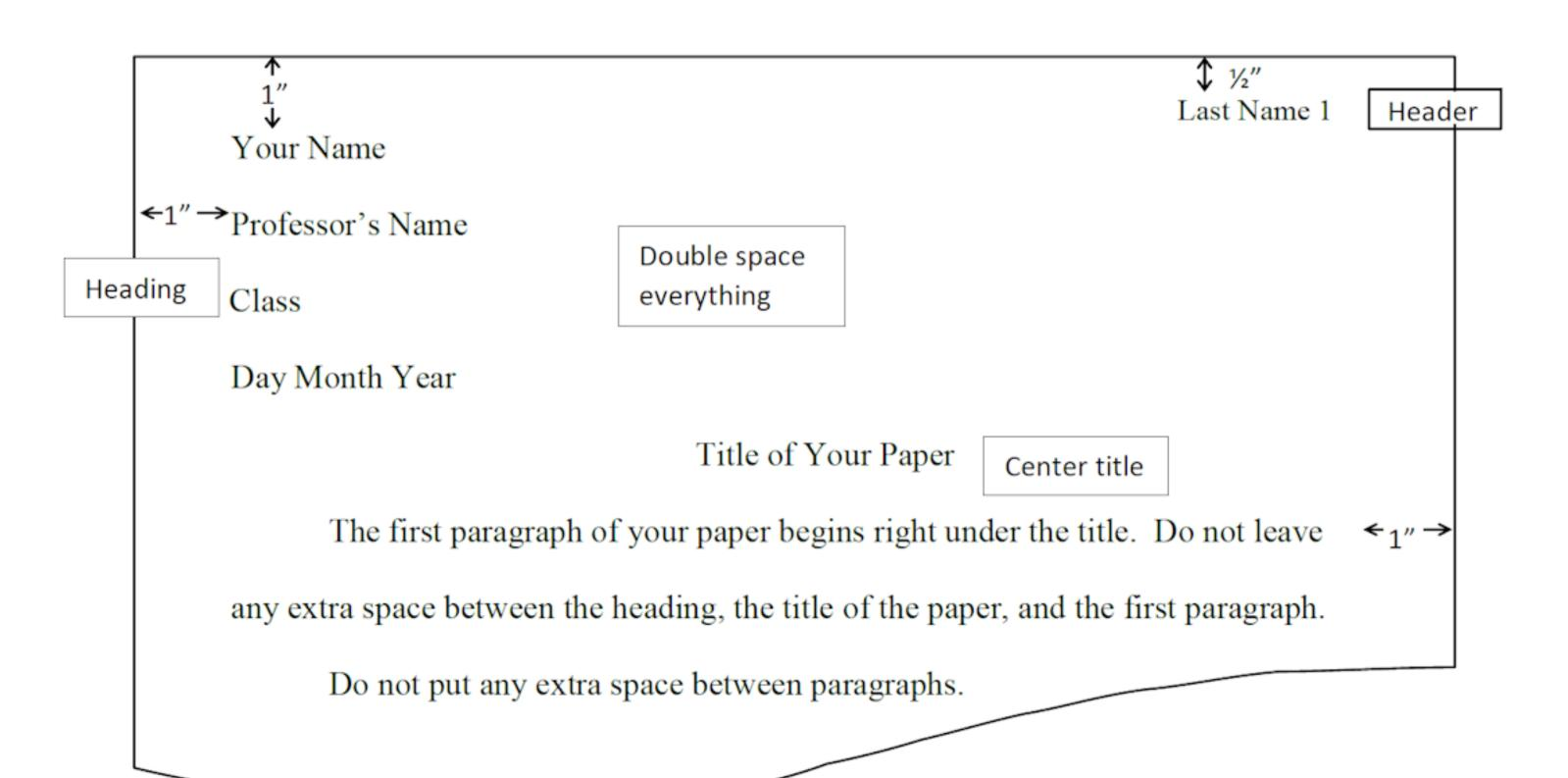
Information in explanatory essays and articles can be organized in several ways:

- Compare and contrast
- Sequential (in order)
- Problem and solution
- Cause and effect

### Double spaced

# MLA Format

- 12 size font
- Time New Roman



# INTRODUCTION PARAGRAPH

- 1. Hook (get the reader interested).

  Possible hooks:
  It is common practice for \_\_\_\_\_\_.
  It is often said that \_\_\_\_\_\_.

  A common misconception about \_\_\_\_\_ is
- A short anecdote about the topic.
- A rhetorical question.

- 1. Gancho (interesar al lector). Posibles ganchos:
  - Es una práctica común para
  - Se suele decir que
  - Un error común acerca de \_\_\_\_es\_\_\_.
  - Una breve anécdota sobre el tema.
  - Una pregunta retórica.

# INTRODUCTION PARAGRAPH

2. Back ground information. (What do you already know about the topic at the fundamental level.) THIS MUST RELATE SOMEHOW TO YOUR HOOK.

2. Información previa. (¿Qué sabes ya sobre el tema en el nivel fundamental?) ESTO DEBE RELACIONARSE DE ALGUNA MANERA CON SU GANCHO.

### Welcome Back!

rapid and lilled all the stockings; real

And giving a nod, up

### AGENDA

whistled.

- Bell Work
- Finish Introduction
- BodyParagraph
- TeamChallenge
- Exit Ticket

ATTENDANCE QUESTION Which is the best video









### DUE DATES

Bell Work- Due TODAY

### MATERIALS

- Paper for BW
- Pencil
- Laptop
- paper for notes

- Determine the central idea of several texts.
- Analyze how an author supports the main idea of an informational article.
- Analyze the organizational strategies of two informational articles.

# BELL WORK

WIn your own words, distinguish the differences of when to use a period, a comma, a semicolon, and a colon. For full credit you must have at least one rule for each on your paper.

Con tus propias palabras, distingue las diferencias entre cuándo usar un punto, una coma, un punto y coma y dos puntos. Para obtener crédito completo, debes tener al menos una regla para cada una en tu trabajo.

# THESIS STATEMENT

- 3. This is a summary of the information you will be talking about + the organization you chose.
- 3. Este es un resumen de la información de la que hablará
- + la organización que eligió.

Ex: You chose compare and contrast.

Thesis would be "Though there are some similarities between a punitive method of rehabilitation, a restorative method is different in many ways.

Ex: You chose sequential.

Thesis would be "There are many different methods to rehabilitate teens who commit crimes, including topic 1, topic 2, and topic 3.

# THESIS STATEMENT

- 3. This is a summary of the information you will be talking about + the organization you chose.
- 3. Este es un resumen de la información de la que hablará
- + la organización que eligió.

Ex: You chose compare and contrast.

Thesis would be "Though there are some similarities between a punitive method of rehabilitation, a restorative method is different in many ways.

Ex: You chose sequential.

Thesis would be "There are many different methods to rehabilitate teens who commit crimes, including topic 1, topic 2, and topic 3.

# BODY PARAGRAPHS

1. Introduce the topic this paragraph will be about.

Remember: Reference your organization style before you begin so that it flows.

Presente el tema del que tratará este párrafo. Recuerde: haga referencia al estilo de su organización antes de comenzar para que fluya.

Transition word or phrase, \_\_\_\_\_\_.

### anWelcome Back! his And, Then

rapid and littled all the stockings; real

### AGENDA

whistled.

- Bell Work
- Finish Introduction
- BodyParagraph
- Exit Ticket

### ATTENDANCE QUESTION

nose, And giving a nod, up

Who is the best cryptid?



### DUE DATES

Bell Work- Due Friday

#### MATERIALS

- Paper for BW
- Pencil
- Laptop
- •

down,

- Determine the central idea of several texts.
- Analyze how an author supports the main idea of an informational article.
- Analyze the organizational strategies of two informational articles.

### Welcome Back!

rapid and lilled all the stockings; real

### AGENDA

whistled.

- Bell Work
- Finish Introduction
- BodyParagraph
- Exit Ticket

### ATTENDANCE QUESTION

nose, And giving a nod, up

How many hours of sleep is the "right" amount for you?

### DUE DATES

Bell Work- Due Friday

### Materials

- Paper for BW
- Pencil
- Laptop
- •

down,

- Determine the central idea of several texts.
- Analyze how an author supports the main idea of an informational article.
- Analyze the organizational strategies of two informational articles.

# Bell Work

- 1. Why is it important to remain objective while writing an informational?
- 2. Journalist are tasked with delivering the news about wars, politics, disasters, corruption, ect. with a strict rule that they MUST remain objective when reporting it. Do you think that remaining objective on such controversial topics would be hard or easy? Why or why not?

# BEGG WORK

Today is the eclipse. There are plenty of theories about things that can go wrong today.

Write a one paragraph narrative (short story) about the things that "go wrong" during today's eclipse.

Hoy es el eclipse. Hay muchas teorías sobre cosas que pueden salir mal hoy en día.

Escribe una narración de un párrafo (cuento corto) sobre las cosas que "salen mal" durante el eclipse de hoy.

# BODY PARAGRAPHS

Transition word or phrase, \_

### TRANSITION WORDS IN ENGLISH

#### **EMPHASIS**

Undoubtedly
Unquestionably
Obviously
Particularly/in particular
Especially
Clearly
Importantly
Absolutely
Definitely
Without a doubt
Indeed
It should be noted

#### **ADDITION**

Along with
Apart from this
Moreover
Furthermore
Also
Too
As well as that
Besides
In addition
Not only ...but also
In addition to this
Additionally/an additional

#### **CONTRAST**

Unlike
Nevertheless
On the other hand
Nonetheless
Despite/in spite of
In contrast (to)
Contrary to
Whereas
Alternatively
Conversely
Even so
Differing from

#### **ORDER**

Following
At this time
Previously
First/firstly
Second/secondly
Third/thirdly
Finally
Subsequently
Above all
Before
Last, but not least
First and foremost

# BODY PARAGRAPHS

1. Provide supporting evidence. (Remember: do not dead quote. If it looks like this. "that is a dead quote.

### Instead do this:

Author/researcher/whoever (insert name) references this in their article/study/ research (insert title if possible) by saying/ and proves/ concluding, "......"(P#).

- 3. Explain WHY or HOW the evidence you quoted was important to the topic.
- 4. Rinse and repeat. EACH BODY PARAGRAPH needs 2 evidence.

# BODY PARAGRAPHS

1. Proporcionar pruebas de apoyo. (Recuerde: no use comillas muertas. Si se ve así..." esa es una cita muerta.

En lugar de eso, haz esto:

El autor/investigador/quien (inserte el nombre) haga referencia a esto en su artículo/estudio/investigación (inserte el título si es posible) diciendo/y prueba/concluyendo: ".........."(P#).

- 3. Explique POR QUÉ o CÓMO la evidencia que citó fue importante para el tema.
- 4. Enjuague y repita. CADA PÁRRAFO DEL CUERPO necesita 2 evidencias.

# BODY PARAGRAPHS

6. Transition: How does this point lead into the second point in your thesis?

6. Transición: ¿Cómo lleva este punto al segundo punto de su tesis?

Example/POV you chose compare and contrast:

This is vastly different than punitive models of rehabilitation.

# BODY PARAGRAPHS

- I. Introduce your topic. (Do not forget to use a transition.
- II. Evidence Provide evidence that explains this topic.
- III. Explanation- Explain HOW or WHY this evidence is relevant/important to the topic.
- IV. Evidence- Same as above.
- V. Explanation Same as above.
- VI. Transition into next topic (how do they relate).

rapid and lilled all the Stockings; real

And giving a nod, up

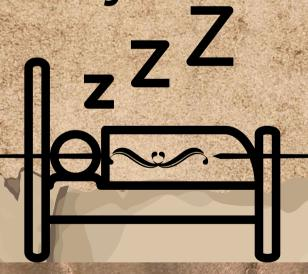
#### AGENDA

whistled.

- Bell Work
- TeamChallenge
- ConclusionParagraph

#### ATTENDANCE QUESTION

How many
hours is the
"right" amount
of sleep for
you?



#### OBJECTIVES

- Determine the central idea of several texts.
- Analyze how an author supports the main idea of an informational article.
- Analyze the organizational strategies of two informational articles.

#### DUE DATES

Bell Work- Due Friday

#### Materials

Paper for BW

Pencil


Laptop

Marker

+Eraser for white bxoard

# Bell Work

- 1. Why is it important to remain objective while writing an informational?
- 2. Journalist are tasked with delivering the news about wars, politics, disasters, corruption, ect. with a strict rule that they MUST remain objective when reporting it. Do you think that remaining objective on such controversial topics would be hard or easy? Why or why not?



# CONCIDENT

# Do not add any new information to this paragraph.

- 1. Restate your thesis in a new way. (Use a transition word like: in conclusion, after all, consequently, finally, as a result, ect..)
- II. Summarize your main points
- III. Add your final thoughts about the topic. (Do not use personal pronouns like: I, me, you, your, we, etc..)
  I. Replanteo tu tesis de una manera nueva.
- II. Resume tus puntos principales
- III. Añade tus pensamientos finales sobre el tema. (No utilices pronombres personales como: yo, yo, tú, tu, nosotros, etc..)

rapid and lilled all the Stockings; real

#### AGENDA

whistled.

- Bell Work
- ConclusionParagraph
- Turn in Essay

#### ATTENDANCE QUESTION

What is the best video game?



#### OBJECTIVES

- Determine the central idea of several texts.
- Analyze how an author supports the main idea of an informational article.
- Analyze the organizational strategies of two informational articles.

#### DUE DATES

ESSAY DUE TODAY!

#### MATERIALS

Paper for BW

Pencil

Laptop

Marker

+Eraser for white bxoard

rapid and litted all the stockings; real

#### AGENDA

whistled.

- Bell Work
- TeamChallenge
- Test Laptops for TestNav Updates

#### ATTENDANCE QUESTION

What is the best video game?



# DUE DATES Bell Work- Due Friday

#### MATERIALS

Bell Work Marker

+Eraser for white bxoard

#### OBJECTIVES

# CONCIDENT

# Do not add any new information to this paragraph.

- 1. Restate your thesis in a new way. (Use a transition word like: in conclusion, after all, consequently, finally, as a result, ect..)
- II. Summarize your main points
- III. Add your final thoughts about the topic. (Do not use personal pronouns like: I, me, you, your, we, etc..)
  I. Replanteo tu tesis de una manera nueva.
- II. Resume tus puntos principales
- III. Añade tus pensamientos finales sobre el tema. (No utilices pronombres personales como: yo, yo, tú, tu, nosotros, etc..)

rapid and littled all the stockings; real.

And giving a nod, up

#### AGENDA

whistled.

- Bell Work
- Blooket
- Test Laptops for TestNav Updates

#### ATTENDANCE QUESTION

What is the best



# DUE DATES Bell Work- Due Friday

#### MATERIALS

- Bell Work
- Laptop

down,

#### OBJECTIVES

rapid and lilled all the stockings; real

And giving a nod, up

#### AGENDA

whistled.

- Bell Work
- Team
   Challenge
   Test Laptops
   for TestNav
   Updates

#### ATTENDANCE QUESTION

What is the best



### MATERIALS

DUE DATES

**Bell Work- Due Friday** 

Bell Work

down,

- Marker
- +Eraser for white bxoard

#### OBJECTIVES

# Bell Work

List three test taking strategies and explain how to do them.

¿Qué estrategias para tomar exámenes conoce y utiliza?

rapid and lilled all the Stockings; real

#### AGENDA

whistled.

- Bell Work
- Brief RulesReview forEOC
- Read EOCArticle
- Kahoot TestReview

ATTENDANCE QUESTION
He is knocking at your door. Would you invite him in?




# Materials

Bell Work

Laptop

Hand out @ Front of class

#### OBJECTIVES



# Bell Work

Which essay type do you hope to get on the EOC and why?

¿Qué tipo de ensayo espera obtener en el EOC y por qué?